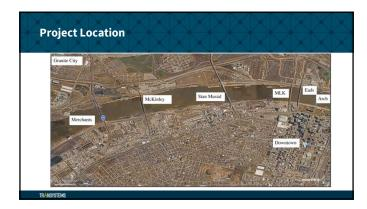

Design and Construction Challenges TRRA Merchants Bridge over the Mississippi River


Nick Staroski, PE, SE


TRANSYSTEMS






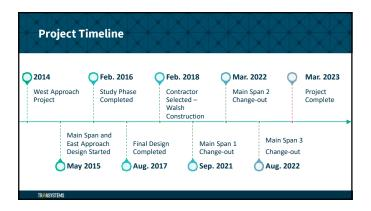


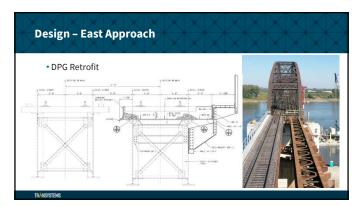




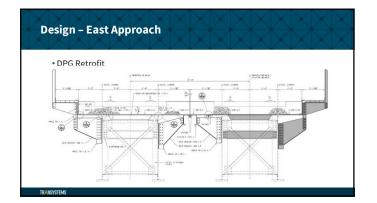



Project Team Project Goals • TRRA – Owner • Return service to both tracks across bridge at E80 loading • TranSystems – Prime Engineer • 15-ft track centers • Burns and McDonnell – Major Sub Engineer Minimize maintenance • Walsh Construction II - General Contractor • Veritas Steel – Fabricator • Minimize impacts to rail and maritime traffic during construction • Genesis Structures – Erection/Demolition Engineer • Minimize risk due to vessel impact and • Mammoet – Heavy Lift seismic events TRANSYSTEMS Inspection access GENESIS






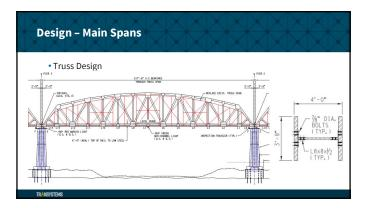
2

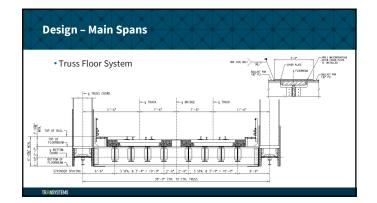




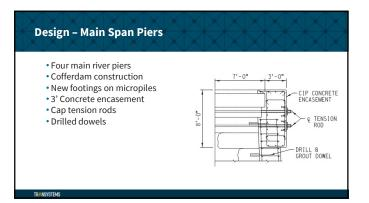


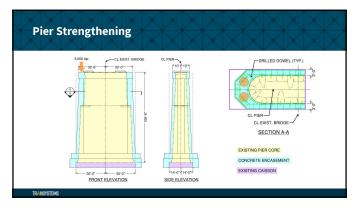




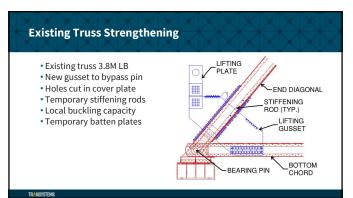


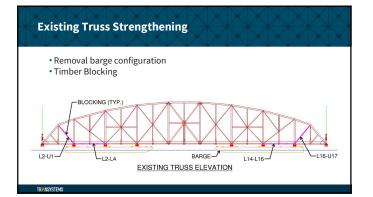





















Pre-Outage Work – Gantry Beams

- 130 ft overhead gantry beams installed 80-ft above average water EL
- Max beam weight +/-350 kip
- Installation plan required multiple ringer setups and set downs

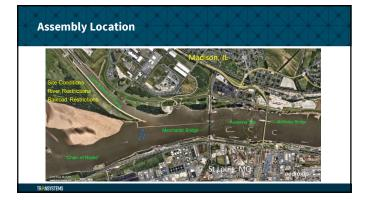














River Conditions

Span 1

- Located within Main Navigation Channel
- Peak Stream flow 1-2 fps
- Tugs served as main control of tow
- Winches and cables use for controlled adjustments

Span 2 & 3

- Located outside Main Navigation Chanel
- Peak Stream flow 8-13 fps
- Tugs served as main control of tow 14,000 HP!
- Backup winches and cables installed in event tugs lose tow













